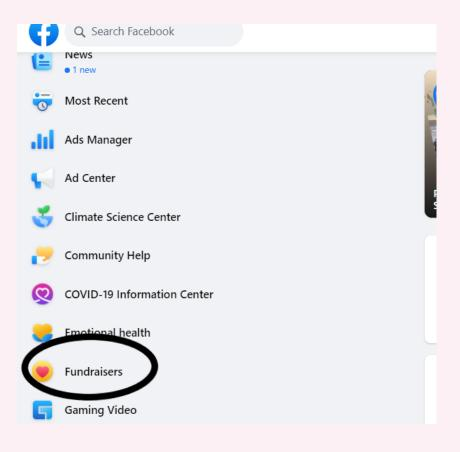
Guidelines For Setting Up a HAIRraising Facebook Fundraiser

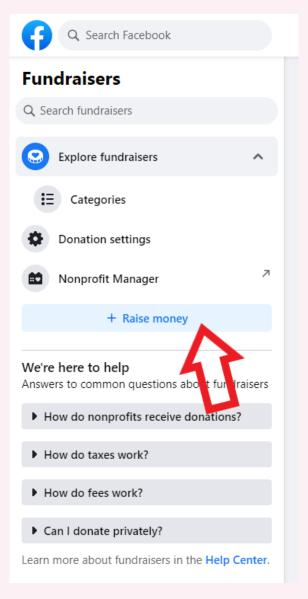
Please email <u>HAIRraising@chtrust.org</u> so we can ensure you get credit for your fundraiser



1. Click On 'Fundraisers' from your home page



2. Click "Raise Money"



3. Select "Nonprofit"

Create fundraiser



HAIRraising for Boston Children's Hospital Creator ⋅ • Public fundraiser



Choose a fundraiser type

Choose a fundraiser type



Create a recurring giving campaign

Start a fundraiser focused on inspiring people to become recurring donors.

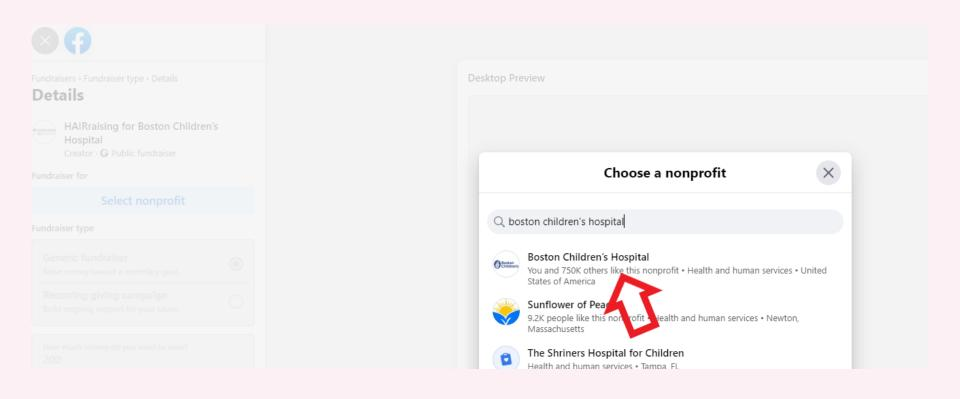


Nonprofit

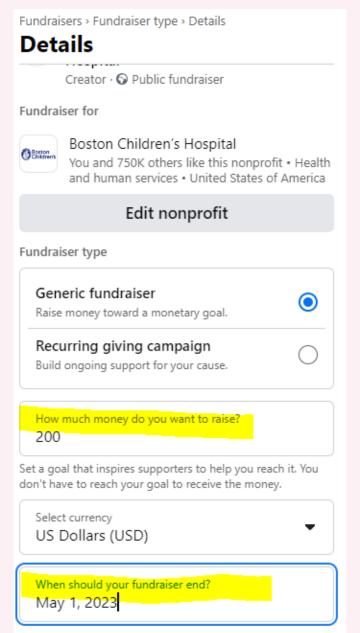
Money raised will go directly to the nonprofit.



4. Search for Boston Children's Hospital and select the one with our logo

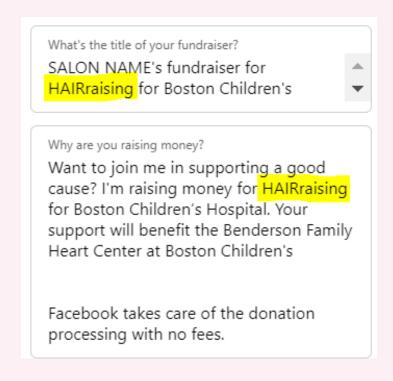


4. Set your Goal and fundraising end date



5. THE MOST IMPORTANT STEP

Name your Fundraiser and tell your story, BUT make sure you put 'HAIRraising' in both!!



6. Create the Fundraiser! Email HAIRraising@chtrust.org to let us know!

